# **GLASS DOOR PASS-THRU LABORATORY/PHARMACY REFRIGERATORS**

Project Name:

Model Specified:

Location:

Item No: Quantity:



539 Dunksferry Road Bensalem, PA 19020 www.continentalscientific.com **Toll-Free: 800-523-7138** Phone: 215-244-1400 Fax: 215-244-9579



# SZRNGDPTZ

# **Standard Model Features**

# **REFRIGERATION SYSTEM**

Stainless steel front, aluminum end panels & interior
Self contained, performance-rated refrigeration system
Natural, environmentally-safe, high-efficiency R-290 refrigerant
Expansion valve system

Hot gas condensate evaporator

### **CABINET ARCHITECTURE**

3" Non-CFC polyurethane foamed-in-place insulation

Smooth, polished workflow chrome door handles

Heavy-duty epoxy-coated steel shelves

Locking doors

Magnetic snap-in door gaskets

(1) 1/2" diameter access ports

Attached 10 ft. cord & 90° hospital grade NEMA-5-15P plug

Adjustable temperature control, range +2°C - +8°C, factory pre-set at +4°C

5" Casters

## **MODEL FEATURES**

LED interior lighting

Electronic controller w/ centigrade temperature digital display

### **Options and Accessories**

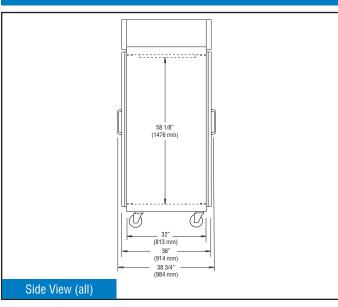
(upcharges and lead times may apply)		
Adjustable legs	220/50/1 Voltage	
Additional shelves	208-230/60/1 Voltage	
Rehinging of doors	7 Day temperature chart recorder	
Half doors (-HD models)	Remote temperature logger	
Stainless steel exterior, aluminum interior (-SA models)	Audible/visual temperature alarm w/ battery back-up & dry contact relay	
Stainless steel exterior and interior (-SS models)	Export crating	
NIST thermometer (consult factory)		

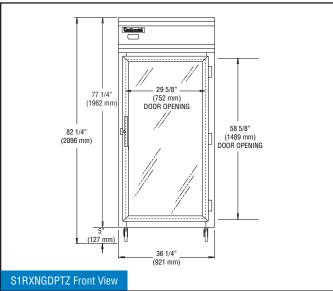
APPROVAL:

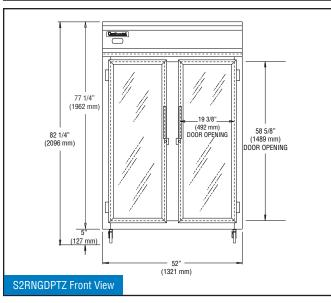
13


# GLASS DOOR PASS-THRU LABORATORY/PHARMACY REFRIGERATORS

# **Line Drawings**









# **Model Specifications**

DIMENSIONAL DATA	S1RXNGDPTZ	S2RNGDPTZ	
Net Capacity (cu. ft.)	30	50	
Width, Overall (in.)	36 1/4	52	
Depth, Overall (in.) (incl. handles & bumpers)	38 3/4	38 3/4	
Height, Overall (in.)	82 1/4	82 1/4	
No. of Doors	2	4	
No. of Shelves	4	8	
REFRIGERATION DATA			
Condensing Unit (H.P.)	1/3+	1/3+	
ELECTRICAL DATA			
Voltage	115/60/1	115/60/1	
Feed Wires (incl. ground)	3	3	
Total Amps	6.6	6.9	
10 ft. Cord/Plug [attached]	Yes	Yes	
SHIPPING DATA			
Weight (lbs.)	435	580	
Height - Crated (in.)	85 1/2	85 1/2	
Width - Crated (in.)	42	64	
Depth - Crated (in.)	42	42	

**Ship Weight** for -SA and -SS models is on average 5% higher than Standard models. Consult factory for shipping weight of these models.



Equipped with (1) 90° hospital grade NEMA-5-15P plug (varies by country)

# LOCATION OF 1/2" DIAMETER PROBE ACCESS PORT:

(1) Ceiling, front top left corner Consult factory for exact locations

Due to our continued efforts in developing innovative products, specifications subject to change without notice.







